

# **VEGAFLEX 86**

4 ... 20 mA/HART - two-wire, rod and cable probe

-196 ... +280 °C

-196 ... +450 °C

## TDR sensor for continuous level and interface measurement of liquids and bulk solids



## **Application area**

With VEGAFLEX 86 you can measure virtually all kinds of bulk solids and liquids, also under extreme pressure and temperature conditions essentially maintenance free. The sensor delivers precise and reliable measured values even in applications with buildup, foam generation or condensation. In saturated steam applications, the special reference probe ensures a density-independent measurement. VEGAFLEX 86 is a truly cost-effective level and interface sensor for your measuring task.

### Your benefit

- The guided adjustment enables a simple, time-saving and reliable setup
- Comprehensive diagnosis options allow maintenance-free operation and thus high plant availability
- Shortenable probes allow simple standardization and maximum flexibility in planning

#### **Function**

High frequency microwave pulses are coupled onto a cable or rod and guided along the probe. The pulse is reflected by the product surface. The time from emission to reception of the signals is proportional to the level in the vessel.

#### **Technical data**

Measuring range

Cable probe up to 75 m (246.1 ft)Rod probe up to 6 m (19.69 ft)

Measuring accuracy  $\pm 2 \text{ mm}$ 

Process fitting Thread from G1½, 1½ NPT, flanges from

DN 50.2"

Process pressure -1 ... +400 bar/-100 ... +40000 kPa

(-14.5 ... +5800 psig)

-196 ... +450 °C (-320 ... +842 °F)

Ambient, storage and -40 ... +80 °C (-40 ... +176 °F)

Ambient, storage and transport temperature

Operating voltage 9.6 ... 35 V DC

#### **Materials**

The wetted parts of the instrument are made of stainless steel. The instrument seal is either made from FFKM or graphite.

You will find a complete overview of the available materials and seals in the "configurator" on our homepage at <a href="https://www.vega.com/configurator">www.vega.com/configurator</a>.

### **Housing versions**

The housings are available as single chamber or double chamber version in plastic, stainless steel or aluminium.

They are available with protection ratings up to IP 68 (1 bar).

## **Electronics versions**

The instruments are available in different electronics versions. Apart from the two-wire electronics with 4 ... 20 mA/HART, a four-wire version and two purely digital versions with Profibus PA and Foundation Fieldbus are available.

## **Approvals**

The instruments are suitable for use in hazardous areas and are approved e.g. according to ATEX and IEC. The instruments also have various ship approvals such as e.g. GL, LRS or ABS.

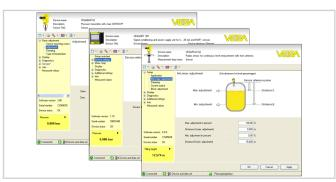
You can find detailed information at <a href="https://www.vega.com/downloads">www.vega.com/downloads</a> and "Approvals".



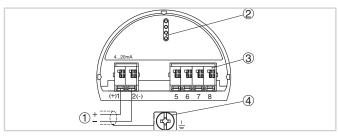
### Operation

The adjustment of the instrument is carried out via the optional display and adjustment module PLICSCOM or via a PC with the adjustment software PACTware and corresponding DTM. Further adjustment options are available via HART communicator as well as manufacturer-specific programs such as AMS™ or PDM.





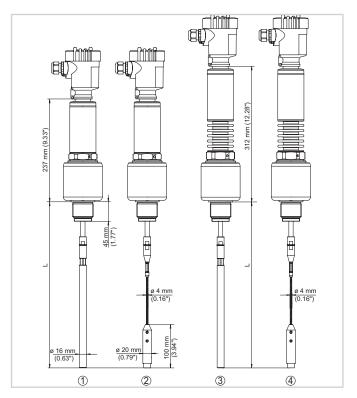
## **Electrical connection**



Electronics and terminal compartment, single chamber housing

- 1 Voltage supply/Signal output
- 2 For display and adjustment module or interface adapter
- 3 For external display and adjustment unit
- 4 Ground terminal for connection of the cable screen

#### **Dimensions**



VEGAFLEX 86 - threaded version

- 1 Veersion -196 ... +280 °C rod
- 2 Version -196 ... +280 °C cable
- 3 Veersion -196 ... +450  $^{\circ}$ C rod
- 4 Version -196 ... +450 °C cable

#### Information

You can find further information about the VEGA product line on  $\underline{www.}$   $\underline{vega.com}.$ 

In the download section at <a href="www.vega.com/downloads">www.vega.com/downloads</a> you'll find operating instructions, product information, brochures, approval documents, instrument drawings and much, much more.

There, you will also find GSD and EDD files for Profibus PA systems as well as DD and CFF files for Foundation Fieldbus systems.

## Instrument selection

With the "Finder" at <a href="www.vega.com/finder">www.vega.com/finder</a> and "VEGA Tools" you can select the most suitable measuring principle for your application. You can find detailed information on the instrument versions in the "Configurator" at <a href="www.vega.com/configurator">www.vega.com/configurator</a> and "VEGA Tools".

#### Contact

You can find the VEGA agency serving your area on our homepage www.vega.com.